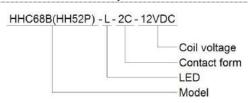
HHC68B(HH52P,HH53P,HH54P) General Purpose Relay



Model and Description







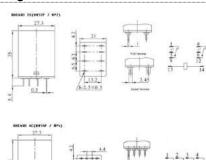


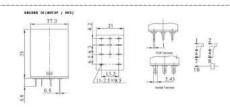
★ Contact form: A=NO, B=NC, C=NO&NC

_			
Sno	ecit	fica	tion

Specification						
Dimension			27.3mm*21mm*35mm			
	Form		2A,2B,2C	3A,3B,3C	4A,4B,4C	
Contact Contact Feature Max su Contact Materi	Rated load		5A	5A	3A	
	Max switching v	Max switching voltage		240VAC/28VDC		
	Contact resista	nce	⊴100mΩ			
	Material	1aterial		Silver Alloy		
	Electrical life		≥ <u>1</u> *10 ⁵			
Mechanical life		≥1*10 ⁷				
Operate voltage (23°C)		DC:≤75%*Rated voltage				
		AC:≤80%*Rated voltage				
Release voltage (23°C)		DC:≥10%*Rated voltage				
		AC:≥30%*Rated voltage				
Maximum voltage (23°C)		110%*Rated voltage				
DC			DC6-220V(Customize allowed)			
Coil voltage	AC		AC6-	AC6-380V(Customize allowed)		
Coil power DC AC			0.9W			
			1.2VA			
Pick-up time	i		≤15ms			
Release time						
Dielectric Be	Between Same	Between Same-pole contacts		1000VAC/1min(leakage current 1mA)		
	Between Opposite-pole contacts		1000VAC/1min(leakage current 1mA)			
	Between contacts and coil		1500VAC/1min(leakage current 1mA)			
Insulation resistance		≥100mΩ(500VDC)				
Ambient temperature		-25°C ~55°C				
Ambient humidity		45%-75%RH				
Atmospheric pressure			86-106KPa			
Shock resistance			10G (sinu	10G (sinusoidal half-wave pulse: 11ms)		
Vibration resistance		10-55Hz (double amplitude: 1.5mm)				
Installation		PCB or Socket with DIN Rail or Screw				
Packing		Paper box	20PCS			
	Inner box	Foam box	50PCS			
	Outer box	Paper box	600PCS/CTN			
		Foam box		500PCS/CTN		
	Dimension of	600PCS/CTN	330mm*310mm*345mm		mm	
		500PCS/CTN		440mm*310mm*345mm		
	the carton Weight	1PCS			1 1	
		600PCS/CTN	Approximate 35g G.W:22Kg N.W:21Kg			
		500PCS/CTN	G	G.W:19Kg N.W:18Kg		

Wiring Diagram & Bottom View





Performance Graph

